# premium \* uniforms

### **RESTAURANT & WORK APPAREL**



2017-2019 PRODUCT CATALOGUE

CHEF WEAR • APRONS • WORK WEAR • COATS • ESD WEAR • SERVICE WEAR • HEALTH CARE WEAR • ACCESSORIES



Premium Uniforms has achieved over 30 years of success, innovation and growth. We have become the largest company of its kind in Canada by offering outstanding customer service and an unparalleled commitment to quality and value. After over 30 years of reliably serving customers from a wide range of industries, we have become the preferred supplier for workplace uniforms and service wear in Canada. We continue to offer innovative materials that create comfortable yet durable clothing, custom designed for highly specific work places.

Style is just the beginning. With Chef's Choice, you will find a full range of food service uniforms made with durable and performance-minded fabrics that will keep you feeling cool even when the pressure's on. The Chef's Choice label commands respect and credibility within the industry and it is only available at Premium Uniforms.

## **TABLE OF CONTENTS**

#### **CHEF WEAR**

#### **Chef Coats**

•	ier cuals	
	Tuscany Chef Coat	4
	Bangkok Chef Coat	
	Naples Chef Coat	6
	Florence Chef Coat	7
	Coloured Chef Coats	8
	Ladies' Chef Coats	9
	Master Chef Coat	10
	Chef Coat with Mesh	10
	Chef Coat with Contrast Trim	11
	Econo Chef Coats	12
	100% Cotton Chef Coats	12
	Spun Poly Chef Coats	13

#### **Chef Pants**

Econo Chef Pants	14
Cargo Chef Pants	15
Poly/Cotton Baggy Chef Pants	16-17

#### **Cook Shirts**

Cook Shirts	18
V-Neck Shirt	19
Pullover Cook Shirt	19

#### **Caps and Bandanas**

Pill box caps	20-21
Bandana	
Chef Hat	21
Neckerchief	

#### Aprons

prons	
Waist Apron	22
Coin Apron	22
Children's Apron	23
Promo Short Apron	
Wide-Striped Bib Apron	
Standard Bib Apron	
Designer Bib Apron	
V-Neck Apron	
Short Bib Apron	
Econo Bib Apron	
4-Way Apron	
Square Apron	
Bistro Apron	
Short Bistro Apron	
Four-Way Apron	
Denim Bib Apron	
Cobbler Aprons	

#### Vest

### **WORK WEAR**

#### **Work Shirts**

Banded Collar Work Shirt	34
Poly/Cotton Work Shirt	35
Two-Toned Speed Shirt	
Three-Toned Mechanic Shirt	37
Two-Toned Work Shirts	
100% Cotton Work Shirts	
Automotive Shirts	40
Food Industry Shirts	41

#### **Work Pants**

Work Pants w/ Button Closure	42
Food Industry Pants	43
Pants w/ Side Elastic	44
Cargo Work Pants	45
Pleated Pants	46
Executive Pants	47
100% Cotton Work Pants	48
Ladies' Pants	49

#### Coats

Counter Coats	50-51
Men's Lab Coats	52-53
Ladies' Lab Coats	53
Food Industry Coats	54-57
Long Coats Poly/Cotton	58-59
Shop Coats	60
Wraparound Coats	61
ESD Wear	

### COVERALLS

#### Coveralls

Paint room Coveralls	63
Action-Back Coveralls	64
Poly/Cotton Trimmed Coveralls	65
100% Cotton Coveralls	66-67

### **HIGH-VISIBILITY**

#### **High Visibility**

Cotton Coveralls, 2" Tape, Zipper	.68
Cotton Coveralls, 2" Tape, Metal Buttons	. 69
Poly/Cotton Coveralls, 2" Tape, Zipper	. 70
Bib Overalls	.71
Poly/Cotton Coveralls, 2" Silver Tape	72
Poly/Cotton Coveralls, 4" Tape	.73
Orange Shirt, 2" Silver	. 74
Orange Pants, 2" Silver	. 74
Work Shirts, 2" / 4" Tape	. 75
Work Pants, 2" / 4" Tape	. 75
Shop Coat, 2" Tape	. 76

### DISPOSABLE WEAR

Disposable Coveralls77	7
------------------------	---

### HEALTH CARE WEAR

#### **Health Care Wear**

Unisex V-Neck Top	78
Unisex Scrub Bottom	78
Cargo Scrub Set	79
V-Neck Scrub Top	
Scrub Bottom	
Unisex Scrub Top	
Scrub Bottom with Cargo pockets	81
V-Neck Shirt with Knit Cuffs	81
Unisex Full Elastic Pants	81

#### Smocks and Dresses

Smocks	82
Princess Line Dress	82

#### Gowns

Patient Gowns83
-----------------

### MISCELLANEOUS

#### Accessories

Laundry Bags, Car Seat Covers,	
Fender Cover	84
Accessories	84-87
Sizing Chart	88-89
Index	92

**Terms and Conditions** 

**Orders and Payments** 













## **NEW PRODUCTS**



**2160 3- Tone Work Shirt** Details on page 37

**98105 Children's Apron** Details on page 23

23502S & 30052S Orange Shirt and Pant Details on page 74

**1637 Pillbox Hat with Back Opening** (not shown) Details on page 20

**5338 Tuscany Chef Coat** Details on page 4

5335 Naples Chef Coat

Details on page 6

**9755 Orange Coverall** Details on page 72

**5500 Work Vest** (not shown) Details on page 33















5330 Bangkok Chef Coat Details on page 5

**S8102YS Shop Coat with Tape** Details on page 76

**5328 Florence Chef Coat** Details on page 7

7031,7032,7033 Disposable Wear (not shown) Details on page 77

C40619A Coverall with Tape Details on page 68

NEW

**1030 Promo Apron** Details on page 23

WEINI Details

**1052TT Wide Striped Apron** Details on page 24

**7040 Paint Room Coveralls** (not shown) Details on page 63





**Tuscany Chef Coat** Stand out in this asymmetrical short sleeve chef coat. The whimsical utensil print offers a unique style while the action back detail allows for freedom of movement. This lightweight fabric and short sleeve styling will ensure that you stay cool while under pressure.

Sizes range from XS-5XL 100% Spun Polyester 5.5-oz

5338 Dome Closure Available in White with Black trim, or Charcoal with Black Trim





4 | Product Catalogue 2017-2019



## **CHEF COATS**

Bangkok Chef Coat Our exclusive short sleeve black chef coat features a woven utensil trim detail around the collar and sleeves creating a distinctive and unique look. This chef coat also features button closures to give the active chef a classic look.

Sizes range from XS-5XL 65/35 Poly/Cotton in 7.25-oz. Twill fabric

5330 Button Closure Available in Black Only



Trim Detail



## **CHEF COATS**



Naples Egyptian-Like Cotton Chef Coat Made from our fine line, Egyptian-like soft twill cotton fabric, this fitted long sleeve chef coat features a welt pocket on the chest, hand-rolled buttons, and underarm eyelets for ventilation. One of our most comfortable coats, that is sure to provide all-day cooking comfort.

5335

Sizes range from XS-5XL 100% Egyptian-Like cotton

5335 Hand-Rolled Buttons Available in White only







### Florence Chef Coat

The Florence chef coat features double breasted styling, full length sleeves, and a generous cut for a relaxed fit. The thermometer/pen sleeve pocket also enables easy accessibility while the 65/35 Poly/Cotton Twill ensures durability and easy care.

Sizes range from XS-5XL 65/35 Poly/Cotton in 7.25-oz. Twill fabric

**5328** Plastic Buttons Available in White only





#### **Coloured Chef Coats**

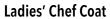
Providing an elegant look, these Twill Fabric chef coats provide a clean presentation. Its weight always ensures a crisply starched appearance even after long hours. A *Chef's Choice* exclusive, this classic design meets your high standards every day with additional features that include a sleeve split-pocket for pen & thermometer.

Sizes range from XS-5XL 65/35 Poly/Cotton blend in 7.25-oz. in Twill Fabric **5353** Plastic Buttons **5353SS** Short Sleeve, Plastic Buttons Available in Black and Charcoal



5353KB Knot Buttons 5353SKB Short Sleeve, Knot Buttons Available in Black only





Specially fitted for ladies. This chef coat is focused totally on design, comfort and keeping you cool. This fresh look, combined with our value and quality, makes this coat the perfect choice for your day-to-day demanding needs.

Sizes range from XS-3XL 65/35 Polyester/Cotton blend 7.25-oz. Twill fabric

**5300LDS** Available in Black, and White



-

5300LDS



*Chifs Choice* Master Chef Coat A classic Asian-inspired style with thin black piping trim that adds a distinctive look. This first class chef coat features 12 hand-rolled buttons, a convenient welt chest pocket, and a sleeve split-pocket for pen & thermometer, plus ventilation eyelets that offer lasting comfort through better air circulation.

Sizes range from XS-5XL 65/35 Poly/Cotton blend in 7.25-oz. Twill Fabric Hand Rolled Buttons

#### 5325

Available in White with Black Trim





#### **Chef Coat with Mesh**

Combines forward thinking features with a classic design in a double breasted style. This distinctive chef coat includes an attractive button front, handy chest pocket, convenient split-pocket on the arm, plus action back with hidden mesh for improved ventilation.


Sizes range from XS-5XL 65/35 Poly/Cotton blend in 5.6-oz. Brushed Twill Fabric Flat Cloth-Covered Buttons

5450 Long Sleeve 5450SS Short Sleeve Available in White only





10 | Product Catalogue 2017-2019



*Chiefs Choice* Chef Coat with Contrast Trim This bold double-breasted look with attractive contrasting trim creates a statement of professional confidence and flair. A handy sleeve pocket and the cool comfort of its Poly/Cotton blend combine to offer a chef coat that always looks great and works hard.

Sizes range from XS-5XL 65/35 Poly/Cotton in 7.25-oz. Twill Fabric Plastic Buttons

5370 Long Sleeve 5370SS Short Sleeve

Available in White with Black trim, White with Check Pattern, and White with Royal Blue trim with matching plastic buttons.





#### **Econo Chef Coats**

The perfect combination of value and quality, this all-time favorite looks sharp, works hard and serves up great economy day-after-day. Also features a handy split-pocket on the sleeve. Optional Knot Buttons add a refined and distinctive touch, while the Short Sleeve design keeps things cool with its added freedom of movement.

Sizes range from XS-5XL 65/35 Poly/Cotton in 7.25-oz. Twill Fabric

5300 Plastic Buttons 5300KB Knot Buttons 5300SS Short Sleeves, Plastic Buttons 5300SKB Short Sleeves, Knot Buttons Available in White only

#### **100% Cotton Chef Coats**

The sharp, full look and substantial feel of 100% Cotton marks this style as the perfect blend of crisp lines and lasting comfort. This design puts the focus on keeping cool when the heat is on and has added-performance enhancements such as a handy sleeve pocket and comfortable fabric.

Sizes range from S-4XL 100% Cotton in 8.2-oz. Twill Fabric

**5400** Plastic Buttons **5400KB** Knot Buttons Available in White only



12 | Product Catalogue 2017-2019

White



Spun Poly Chef Coats Priced to offer maximum value, this popular Econo design has been enhanced through the use of Spun Polyester that feels as comfortable as cotton. With a handy split-pocket on the sleeve and a choice of Plastic or Knot Buttons, it delivers the kind of style and durability that can always be counted upon to look, feel and perform great.

Sizes range from XS-4XL 100% Spun Poly in 7.1-oz. Twill Fabric

5310 Plastic Buttons Available in Black, and White



5310KB Knot Buttons T321DC Dome Closure Available in White only

White

Г

T32104 Plastic Buttons Available in White with Black Trim only





Plastic

Buttons





Contrast Cuff (T32104)



## **CHEF PANTS**

We offer a wide range of chefs pants in colours and patterns that deliver sharp style and consistent comfort for every waistline.

#### **Econo Chef Pants**

A tailored flat-front look and finish in a comfortable Poly/Cotton twill fabric, this style is strong on tradition while also incorporating a whole new approach to comfort and performance. A handy dome closure holds fast for a sure fit even during times of constant activity and movement.

Sizes range from 28-54 65/35 Poly/Cotton in 7.25-oz. Twill Fabric 2 Front slant pockets and 2 Back welt pockets 3070 Dome Closure Available in Charcoal, Navy, Tan, White, and Woven Check (5.8-oz. Poplin)





3000 Button Closure Available in Black only



## **CHEF PANTS**

**Chiefs Choice Cargo Chef Pants** The extra pockets of the cargo-style design add both convenience and utility. Features an elastic waistband with front drawstring tie for a more comfortable and secure fit, plus two spacious cargo pockets with Velcro tab closures.


Sizes range from XS-4XL 65/35 Polyester/Cotton Blend

#### 3042

Available in Black 7.2-oz. Twill or Woven Check 5.8-oz. Poplin



Cargo Pockets



Drawstring Waist







*Chifs choice* Poly/Cotton Baggy Chef Pants This style's baggy cut with elastic waist and drawstring closure is specially tailored to offer greater comfort and style. Also features two back pockets and two side pockets for added convenience. Choose from a range of attractive colours and patterns that will complement any kitchen theme.

Sizes range from XS-5XL. 65/35 Poly/Cotton in 7.25-oz. Twill Fabric. Drawstring with elastic waist

3040 Available in Black, Charcoal, Navy, Pinstripe (5.8-oz. Poplin), Tan, White, Woven Check (5.8-oz. Poplin), and Woven Gangster Stripe (5.8-oz. Poplin)





Back Pocket



Drawstring Waist





#### **Cook** shirts

Specially selected lightweight material ensures excellent comfort and range of motion, making this design ideal for hot and busy environments.

Sizes range from XS-5XL 65/35 Poly/Cotton in 4.5-oz. Poplin Fabric

**2200** Buttons and Left Chest Pocket **2210** Snaps, No Pocket Available in White only



**2220** Snaps and Left Chest Pocket Available in Black, and White



## **COOK SHIRTS**

#### V-Neck Shirt

Clean, neat lines in a convenient pullover style. Free of buttons, snaps, or pockets, this design gives a well defined look with excellent performance. Lightweight Poplin Fabric offers easy, comfortable wear.

#### Sizes range from XS-5XL. 65/35 Poly/Cotton in 5.5-oz. Poplin Fabric.

#### 2500

Available in Black, and White





### **Pullover Cook Shirt**

A comfortable, all-purpose pullover style shirt featuring handy sleeve pocket and a distinctive black or check contrasting trim. The design offers high performance and comfort, making it the perfect solution for a wide variety of work environments.

Sizes range from XS-4XL 65/35 Poly/Cotton in 4.5-oz. Poplin Fabric

**2700** Snap Closures Available in White with Black Trim, and White with Checkered Trim





## **CAPS & BANDANAS**

#### **Pill Box Cap**

A standard detail in Sous Chef wear, this design features one-size-fits-all adjustable Velcro closures and discreet ventilation eyelets for better circulation. Choose from a wide range of colours and patterns to suit every kitchen decor and mood.

65/35 Poly/Cotton in 7.25-oz. Twill Fabric.

**1630** Available in Black, White, Woven Check, and Woven Gangster Stripe



1631 (5-oz. Poplin) Available in Black only



# NEW!

### Pill Box Cap with U-Shaped Back Vent

This Skull cap styled pillbox hat features a matching piped edge for a distinguished look, while the u-shaped back vent, and top eyelets allow for versatility and breathability.

65/35 Poly/Cotton in 7.25-oz. Twill Fabric

1637 Available in Black, and White



U-Shaped Back Vent









## **CAPS & BANDANAS**

#### Pill Box Cap with Mesh Top

Clean, neat look with the added benefit of Mesh Top for better ventilation.

65/35 Poly/Cotton in 7.25-oz. Twill Fabric.

**1635** Available in Black, White, and Woven Check (5.8-oz. Poplin)




### Chef Bandana (not shown)

A cool, laid-back style option that looks great and never distracts from the tasks at hand. One size fits all with adjustable Velcro tab closures and essential inside terry sweatband.

65/35 Poly/Cotton in 5.5-oz. Poplin Fabric

**1670** Available in Black, White, and Woven Check (5.8-oz. Poplin)



#### Chef Hat

The trademark style for executive chefs the world over, this traditional look has been updated in attractive colours to complement new and exciting decor trends. One size fits all with handy Velcro closures.

65/35 Poly/Cotton in 5.5-oz. Poplin Fabric.

**1750** Available in Black, Red, Royal Blue, White, White with Checkered Headband, and Woven Check (5.8-oz. Poplin)



### Neckerchief

A wide range of colours and patterns makes this practical accessory an added feature that will accent any theme or design.  $29" \times 29" \times 42"$  triangle.

65/35 Poly/Cotton Poplin Fabric.

**1650** Available in Black, Kelly Green, Maroon, Red, Royal Blue, White, Woven Check, Woven Gangster Stripe.





Service, style and selection are the order of the day with our Aprons. Designed for durability and excellent fit. Our range of colours and patterns ensures a perfect match with any setting or decor.

#### Waist Apron

A waist apron with well-designed features including three front pockets and extra long waist ties. This popular style from the Econo Line offers excellent value, attractive looks and the perfect fit, ideal for all staff.

65/35 Poly/Cotton in 7.25-oz. Twill Fabric

1000 23" wide x 12" long

Available in Black, and Woven Gangster Stripes (5.8-oz. Poplin)



**1005** Zippered Apron – 21" wide x 11" long Available in Black only

### Black

#### Coin Apron

With a metal buckle to accommodate increased weight, this wellestablished design has become the trusted standard for waiter staff throughout the food industry. Convenient features including six easyto-reach pockets, two pen slots and an adjustable waist strap delivering excellent service, performance and comfort.



16" wide x 10" long 65/35 Poly/Cotton in 7.25-oz. Twill Fabric

**1300** Available in Black only

Black

### **APRONS**

#### **Children's Apron**

Cooking and Baking have become increasingly popular with children. What better way to encourage their culinary curiosity than by starting them off with their very own apron.

This Spun Polyester fabric is durable enough for even the most adventurous little ones.

100% Spun Polyester 16" wide x 21" long

**98105** No Pockets Available in Black and White







### **Promo Short Apron**

This apron is the perfect choice to be offered as a promotional item. Though the styling is simple and includes no pockets, we were sure to include an adjustable neckband to make it customizable to various body sizes. Offered in our most popular colours (Black, Firecracker Red, Kelly Green, Royal Blue, and White), you are sure to find one that will complement your corporate branding.

100% Spun Polyester 24" wide x 28"long

**1030** No Pockets Available in Black, Firecracker Red, Kelly Green, Royal Blue, and White









### Wide-Striped Bib Apron

This trendy striped apron is offered in multiple colours, giving 3 different looks of charm and sophistication. The 100% Spun Poly fabric provides durability while simultaneously allowing for easy care. The Bib front style, measuring 28" wide and 33" long, ensures maximum coverage.

100% Spun Polyester 28" wide x 33" long

1052TT No Pockets Available in Black with White Stripe, Navy with White Stripe, and Red with White Stripe



24 | Product Catalogue 2017-2019



#### **Standard Bib Apron**

This full-length classic is the preferred choice of the grocery and food processing industries. For customization purposes, the style offers space for a chest logo and features self ties, two lower pockets and one pencil pocket for excellent functionality and fit.

28" wide x 33" long - 65/35 Poly/Cotton in 7.25-oz. Twill Fabric

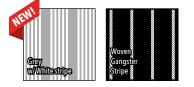
**1050** Available in Black, Burgundy, Charcoal, Hunter Green, Kelly Green, Navy, Red, Royal Blue, and White



**1051** Without Pockets Available in Black, and White



**1051TT** Without pockets - Tubular Ties Available in Grey with White Stripes – *NEW!* (6.4-oz. Polyester), and Woven Gangster Stripe (5.8-oz. Poplin Fabric)





**Designer Bib Apron** A unique full-length design with adjustable neck band allows for a customized strap length to ensure comfort for both tall and short employees. Two large lower pockets and side self ties offer added convenience and ensure a secure, snug fit.

29" wide x 34" long - Pocket Size is 7.5"W x 7"H 65/35 Poly/Cotton in 7.25-oz. Twill Fabric

#### 1150

Available in Black, Burgundy, Hunter Green, Kelly Green, Navy, Red, Royal Blue, White, and Woven Gangster Stripe (in 5.8-oz. Poplin)



1151 Without Pockets Available in Black, and White.





#### V-Neck Apron

The dramatic V-Neck cut updates the standard bib apron, creating a modern statement that achieves a new level of style and presentation. Two lower front pockets and an adjustable neck strap combine to offer greater flexibility, utility and a more comfortable fit.

29" wide x 31" long 65/35 Poly/Cotton in 7.25-oz. Twill Fabric

1950

Available in Black only



#### **Short Bib Apron**

The short styling borrows the well-established look of our Standard and Designer Bib Aprons and re-purposes it for use in a wide range of additional settings. The adjustable neck strap and three lower pockets deliver lasting comfort and utility.

27" wide x 24" long Three 9" x 9" pockets 65/35 Poly/Cotton in 7.25-oz. Twill Fabric

1160

Available in Black, Burgundy, Hunter Green, Kelly Green, Navy, Red, and Royal Blue.



#### 2017-2019 Product Catalogue | 27



**Econo Bib Apron - Spun Polyester** A value-priced mainstay of our Econo Line. Its weight has a substantial feel while its Polyester ties ensure a comfortable fit for all staff.

32" wide x 34" long 100% Spun Polyester

#### 8100 No Pockets

Available in Black, Dark Navy, Kelly Green, Firecracker Red, Royal Blue, and White



8101 Two Pockets 8102 Three Pockets Available in Black, Dark Navy, Kelly Green, Firecracker Red, Royal Blue





## Square Apron - 100% Spun Polyester 36" wide x 33" long

#### 8145 No Pockets

Available in Black, and White with Royal Blue hem stitch




4-Way Apron - 100% Spun Polyester 32" wide x 35" long

#### 8170 No Pockets

Available in Black, and White with Red hem stitch.





## **APRONS**

#### Bistro Apron Poly/Cotton A stylish full-length multi-functional

A stylish full-length multi-functional apron that's a favorite of restaurant staff everywhere. It features two convenient front pockets and two strong self-ties at the waist for a secure yet comfortable fit.

36" wide x 29" long 65/35 Poly/Cotton in 7.25-oz. Twill Fabric

#### 1900 With pockets

Available in Black, Burgundy, Hunter Green, Kelly Green, Navy, Red, Royal Blue, White, Woven Gangster Stripe (in 5.8-oz. Poplin Fabric only)

Black	Burgundy	Hunter Green	Kelly Green
Navy	Red	Royal Blue	White
Manag	I		



**1901** No pockets Available in Black, and White



#### Bistro Apron- Spun Polyester 36" wide x 29" long

100% Spun Polyester

8190 With pockets 8191 Without pockets Available in Black, and White







## **APRONS**

#### **Short Bistro Apron**

A shorter, more versatile version of the bistro Apron, which features two pockets and self ties.

36" wide x 20" long 65/35 Poly/Cotton in 7.25-oz. Twill fabric

#### 1905

Available in Black, and White



#### **Four-Way Apron**

Discreet four-panel reversible sides are specially designed for greater cleanliness and flexibility. Maintaining a clean appearance is easy by simply rearranging the apron and presenting one of the three alternate panels.

35" wide x 21" long 65/35 Poly/Cotton in 7.25-oz. Twill Fabric

#### 1925

(Previously 9924) Available in Black, and White



#### **Denim Bib Apron**

Durable and substantial denim material makes this apron a must-have for machine shop duty. One Chest Pocket and one easy-to-reach lower pocket offer increased utility and convenience.

27" wide x 33" long 100% Cotton in 10-oz. Denim Fabric

#### 1241

One Top Pocket, One Lower Pocket Available in Navy (Blue Denim)





#### Light Weight Cobbler Apron

This popular multi-purpose style, cut from a lighter fabric, offers all of the same beneficial features as the Heavier Weight Apron.

18" wide x 28" long 65/35 Poly/Cotton in 4.5-oz. Poplin Fabric

#### 1400

Available in Black, Navy, Red, and Royal Blue



### Heavy Weight Cobbler Apron


A classic flat front apron that offers substantial weight to maintain its clean lines and uniform appearance. Two large lower pockets and a pen pocket increase its utility and convenience. Two strong self-ties situated at the sides adjust easily for maximum preferred comfort.

18" wide x 28" long 65/35 Poly/Cotton in 7.25-oz. Twill Fabric

#### 1410

Available in Black, Hunter Green, Navy, Red, and Royal Blue








#### Work Vest

Our Unisex work vests are created with team uniforms in mind. Offered in popular corporate colours of Royal Blue, Red, and Black, they can be easily customized with logos to enhance corporate branding. The vests feature a flattering v-shaped neckline, with button closures and two pockets.

Sizes range from XS-2XL 65/35 Poly/Cotton in 7.25-oz. Twill fabric

**5500** Two pockets Available in Black, Red, and Royal Blue





#### **Banded Collar Work Shirts**

Demanding work requires work-wear that can meet those tough demands day in and day out.

We have developed a range of clothing that takes into account tough work environments and meets them head-on with innovative materials and efficient styling. These shirts come in a wide range of attractive colours and designs.


A classic shirt featuring full button front. It is the perfect service wear solution for a wide range of industries, work settings and duties. Made with comfortable yet durable polyester-cotton blend material. It has left and right chest pockets with matching button closures.

Sizes range from XS-4XL 65/35 Poly/Cotton 4.5-oz. Poplin Fabric

**S391A** Long Sleeve, Regular or Tall **S39101** Short Sleeve, Regular Only

Available in Black, Navy and Tan





**Work Shirt - Poly/Cotton** Perfect for a wide range of industries and work conditions. The wide variety of colour options ensures a match for virtually every workplace. Lightweight and substantial feel are bolstered with lined collar and cuffs, including two buttoned-closed chest pockets and optional short sleeve design.

Sizes range from XS-5XL 65/35 Poly/Cotton blend of 4.5-oz. Poplin Fabric Button closure with top snap

2350 Long Sleeve, Regular or Tall 2300 Short Sleeve, Regular Only

Available in Charcoal, Grey, Lagoon Green, Navy, Petrol Blue, Postman Blue, Royal Blue, and Tan

Charcoal	Grey	Lagoon Green	Navy
Petrol	Postman	Royal	Tan
Blue	Blue	Blue	



Two-Toned Speed Shirts These Two-Toned Speed shirts are the perfect fit for conducting business in the shop or in the office. Offered in both short and long sleeves, this style is both practical and durable, made in 65/35 Poplin. The White piping, paired with contrast colour panels, adds style and sets it apart from the average generic work shirt.

Sizes ranges from S-5XL 65/35 Poly/Cotton Poplin 4.5-oz.

S36571 Long Sleeve Available in Black with Red, and Black with Royal Blue



S36471 Short Sleeve Available in Black with Red, and Black with Royal Blue



### **Three-Toned Mechanic Shirts**

Distinguish yourself from the rest with our Three-Toned Banded Collar shirt. With modern grey tones combined with black, this contemporary lightweight 65/35 Poplin shirt exudes professionalism and commands respect. It makes a perfect dealership shirt.

Size ranges from S-3XL 65/35 Poly/Cotton Poplin 4.5-oz.

**2160** Long Sleeve Available in Black with Grey/Charcoal

**2159** Short Sleeve Available in Black with Grey/Charcoal





### **Two-Toned Work Shirts**

2140

Tough on the job, yet also an attractive style that has set a new standard in service wear. This well-proven design sports two chest pockets, reliable button front and contrasting piping detail.

Sizes range from XS-5XL Available in Regular or Tall 65/35 Poly/Cotton blend of 4.5-oz. Poplin Fabric

**2140** Long Sleeve, Button Closure **2139** Short Sleeve, Button Closure Available in Black/Grey with Red piping



**2149** Long Sleeve, Button Closure **2154** Short Sleeve, Button Closure Available in Charcoal/Grey with Red piping



### **Two-Toned Work Shirts**

Now standard apparel in many automotive service shops, this durable yet comfortable favorite features two convenient chest pockets, button front and distinctive stripe detail.

2355

Sizes range from XS-5XL Available in Regular or Tall 65/35 Poly/Cotton blend of 4.5-oz. Poplin Fabric

**2355** Long Sleeve, Button Closure **2305** Short Sleeve, Button Closure Available in Navy/Grey with Red trim



12

2400

**100% Cotton Work Shirts** The incomparable feel of this 100% Cotton Shirt is designed to fit comfortably under any coat or coverall. This highly efficient design also features two convenient chest pockets for added versatility.


Sizes range from S-5XL Available in Regular only 100% Cotton in 5.5-oz Twill Fabric Button Closures

2450 Long Sleeve 2400 Short Sleeve Available in Navy only



18

2450



#### **Automotive Shirt**

A new variation on a respected classic that's long been a favorite in automotive plants. The style is tailored to hang outside of work pants for greater comfort and range of movement. Features include two chest pockets, hidden buttons and snaps on sleeve cuffs and at the bottom of the shirt.

Sizes range from XS-5XL 65/35 Poly/Cotton in 7.25-oz. Twill Button Closure

White

**2290** Short Sleeve Available in White only (7.25-oz. Twill Fabric) **2340** Long Sleeve, Regular and Tall Available in White only (7.25-oz. Twill Fabric)



**2809** Long Sleeve, Regular and Tall Available in White only (8.2-oz. 100% Cotton Twill Fabric)



40 | Product Catalogue 2017-2019

### **Food Industry Shirts**

Quality wash and wear colour-fast fabric has made this design a cornerstone of the food industry. With worker preferred snap closures and an absence of pockets, it's become a recognized standard that can be counted upon to deliver excellent comfort and durability.

Sizes range from XS-5XL 65/35 Poly/Cotton blend of 4.5-oz. Poplin Fabric Snap Closures

2360 Long Sleeve. Regular and Tall 2310 Short Sleeve. Regular only Available in Grey, Lagoon Green, Navy, Petrol Blue, Tan, and White



**2360KC** Knit Cuffs Available in Navy, and White



### Crew-neck - Poly/Cotton

This versatile crew-neck work shirt offers the convenience of a snap-free pullover with the durability of a Poly/Cotton poplin. It features a knit collar, knit cuffs and a generous cut for a comfortable and flexible fit.

**2660** Sizes range from S-4XL, Regular and Tall 65/35 Poly/Cotton 4.5-oz. Poplin Fabric Available in White Only



### **Collared Shirt - 100% Cotton**


Designed for breathability, this extremely comfortable pocketless design can be worn on its own or under any coat or coverall.

Sizes range from S-5XL 100% Cotton in 5.5-oz. Twill Fabric Snap Closures

**2460** Long Sleeve, Regular and Tall **2410** Short Sleeve, Regular Only Available in Navy, and White







Ideally suited to match our line of high quality work shirts, these work pants are durable, comfortable and well-made to provide excellent service.


Work Pants with Button Closure A stylish flat front with reliable button closure, two side pockets and unfinished bottoms offer lasting durability that's a perfect fit for virtually every worker and workplace.

Sizes range from 26-56 65/35 Poly/Cotton in 7.25-oz. Twill Fabric Button Closure

#### 3000

Available in Black, Brown, Charcoal, Navy, Postman Blue, and Spruce Green





**Food Industry Pants** Made with special attention to the specific needs of the food industry, these comfortable and reliable designs are a perfect match for our line of Food Industry Shirts.

Poly/Cotton Work Pants Durable fabric maintains the sharp look over extended periods, and a secure dome closure and unfinished bottoms make this the natural choice for comfort and durability.

Sizes range from 28-54 65/35 Poly/Cotton in 7.25-oz. Twill Fabric

3070 Dome Closure Available in Charcoal, Navy, Tan, and White

Charcoal	Navy	Tan	White





### Side Elastic Work Pants

The strong poly-cotton blend material offers a clean and neat look with reliable service. Side elastic in the waistband provides flexibility for better fit and comfort. Features secure dome snap waist closure, plus two deep slant front pockets and two rear pockets for added utility.

Sizes range from 26-56 65/35 Poly/Cotton in 7.25-oz. Twill

#### S40301

With Domes

Available in White only



Side Elastic



**Cargo Work Pants** A Stylish design that puts the accent on utility and durability, with spacious pockets on each pant leg. Features an attractive flat front with deep slash pockets, plus convenient front hook-and-eye closure for a more comfortable fit.

Sizes range from 28-56 65/35 Poly/Cotton in 7.25-oz. Twill

#### 3500

Cargo Pocket with Velcro Closure Available in Black, and Navy



3070-2

Two Tool Pockets with Hook and Eye Closure

Available in Charcoal, Navy, and White



Cargo Pockets (3500)

Tool Pockets (3070-2)









Special environments and assignments require special features. We are pleased to offer pleated pants to provide more style and utility options.

### **Pleated Work Pants**

A classic look that adds style and distinction without compromising durability and utility. Essential design features include two front and two back pockets, two front pleats, hook and eye closure, and unhemmed legs.

Sizes range from 28-56 65/35 Poly/Cotton in 7.25-oz. Twill Fabric

**3050** Hook and Eye Closure.

Available in Charcoal, and Navy.



Style 2140 details can be found on page 38

### **Executive Pants**

The perfect companion to any work shirt, these executive pants are machine washable, and feature a pleated front, two back pockets with secure button closures, two slant pockets, and a reliable hook and eye closure at the waist.

Sizes range from 28-56 70/30 Poly/Wool blend

1201 Hook and Eye Closure

Available in Black, and Navy







### 100% Cotton Work Pants - Dome Closure

Fashioned from 100% cotton, this heavyweight yet highly comfortable style also features a secure dome closure and unfinished bottoms for custom tailoring, making it a preferred choice across the entire food industry.

Sizes range from 28-54 100% Cotton in 8.2-oz. Twill Fabric

**3010** Covered Dome Closure Available in Navy Only



**100% Cotton Work Pants – Tool Pocket** Sizes range from 28-54 Tool Pocket Size: 6" W x 7" L 100% Cotton in 8.2-oz. Twill Fabric

**3011** Hook and Eye Closure Available in Navy only



### **100% Cotton Work Pants - Button Closures**

The perfect pant for demanding workplaces in a simple flat-front styling. Made in a comfortable 100% cotton material for lasting wear. Also features strong button front closure, deep front slash pockets, and two back pockets for additional comfort.

Sizes range from 28-56 100% Cotton in 8.2-oz. Twill Fabric

**3020** Button Closure Available in White







We make finding the right fit for the right job easier with work pants designed with the preferred features women demand in an all-in-one workplace solution.

Ladies' Work Pants An ideal design for virtually every body type. The dart front, half elastic waist band with two side pockets and concealed dome closure offer a clean, classic look for great-fitting flexibility and comfort.

Sizes range from 26-54. 65/35 Poly/Cotton in 7.25-oz. Twill Fabric.

4990 Concealed Dome Closure Available in Black, Charcoal, Navy, Tan, and White



Sizes range from 26-54 65/35 Poly/Cotton in 7.25-oz. Twill Fabric

4995 Hook and Eye Closure With Two Back Pockets Available in White only



Half Elastic on Back



# **COUNTER COATS**

Always dependable, always durable... The substantial feel and comfortable fit with notched lapel collar make this style a proven choice for commercial and industrial wear.

### Counter Coat – Two-pocket with Snap Closure

Sizes range from XS-5XL

**5190** - 65/35 Poly/Cotton in 7.25-oz. Twill Fabric Available in Navy only



**5192** – 65/35 Poly/Cotton in 5.5-oz. Poplin Fabric Available in White only



## Counter Coat – Three-pocket with Snap Closure

Sizes range from S-4XL

**5193** 65/35 Poly/Cotton in 5.5-oz. Poplin Fabric. Available in White only



### Counter Coat – No pocket with Dome Closure

Sizes range from S-4XL

**5198** 100% Spun Polyester in 7.1-oz. Twill Available in White only



Counter Coat – Three-Pocket with Button Closure Sizes range from XS-5XL

**5250** Button Closure 65/35 Poly/Cotton in 5.5-oz. Poplin Fabric Available in Navy, Royal Blue, and White



\*All styles can be custom ordered with Navy, or White knit cuffs









#### Men's Lab Coats Poly/Cotton

Made from a highly-comfortable and lightweight 65/35 blend of Poly/ Cotton in 5.5-oz. Poplin Fabric. Sizes range from XS-5XL.

**6100** Button Closure with Three Outside Pockets **6100KC** Button Closure with Three Outside Pockets, and Knit Cuffs Available in White only



**6400** Snap Closure with Three Outside Pockets **6400KC** Snap Closure with Three Outside Pockets, and Knit Cuffs Available in Light Blue, and White



White


**610EW** Snap Closure, Elastic Cuffs with Three Outside Pockets **6090** Snap Closure with Two Outside Lower Pockets **6090KC** Snap Closure with Two Outside Lower Pockets, and Knit Cuffs **6095KC** Snap Closure, No pockets, and Knit Cuffs Available in White only



**6095** Snap Closure, No Pockets Available in Grey, and White (5.5-oz. Poplin Fabric)



52 | Product Catalogue 2017-2019



### Men's Lab Coats 100% Cotton

Sizes range from XS-3XL 8.2-oz. Cotton Twill

**6102** Button Closure with Three Outside Pockets Available in White only



### Ladies' Lab Coats

Made from a highly-comfortable and lightweight 65/35 blend of Poly/Cotton in 5.5-oz. Poplin Fabric Sizes range from XS-4XL **6180** Snap Closures with Three Outside Pockets Available in Light Blue, and White



**6185** Button Closures with Three Outside Pockets **6190** Snap Closures with Two Outside Lower Pockets **615EW** Snap Closures, Elastic Cuffs with Three Outside Pockets Available in White only



\*All styles can be custom ordered with White Knit Cuffs





# FOOD INDUSTRY LONG COATS

#### Long Coats - Spun Poly

A full selection of duty-tested designs for dedicated service in a wide variety of applications. From food service to medical, pharmaceutical and food preparation, our Long Coats offer the ideal combination of comfort, fit and longlasting wear.

Made from 100% Spun Poly in 7.1-oz. Twill Fabric, each long coat style is also offered with optional white knitted cuffs. Coats are available with a distinctive contrasting collar trim available in Dark Navy, Kelly Green, Maroon, Red, and Royal Blue.

### Long Coats With Dome Closure Sizes range from XS-5XL

6020 Three Outside Pockets

6021 Two Outside Bottom Pockets, One Inside Top Pocket

6022 Two Outside Bottom Pockets (No Top Pocket)

6023 Three Inside Pockets

6280 No Pockets

6350 Two Inside Lower Pockets

6279 One Inside Left Chest Pocket

Coloured Collar Trims Available: Dark Navy, Kelly Green, Maroon, Red, and Royal Blue



\* All styles can be custom ordered with white knit cuffs

\*\* All requests for contrast collars are treated as a custom order

Knit Cuff



### FOOD INDUSTRY LONG COATS

Due to changing industry regulations, we are now offering our popular spun polyester long coat in a variety of attractive colours.

Sizes range from XS-5XL MJS Spun Polyester in 7.1-oz.

**6020** Dome Closure, 3 Pockets (not shown) Available in Dark Navy, Kelly Green, and Maroon



**6280** Domes Closure, No Pockets Available in Brown, Charcoal, Dark Navy, Forest Green, Grey, Kelly Green, Light Blue, Maroon, Orange, Red, and White (7.1-oz. 100% Spun Polyester Twill)



**6280KC** Domes Closure, No Pockets Available with Matching Knit Cuffs: Dark Navy, Grey, Light Blue, and Red



Available with White Knit Cuffs: Brown, Charcoal, Forest Green, Kelly Green, Maroon, Orange, and White



#### Knit Cuff











### LONG COATS -POLY/COTTON

Our long coats are essential equipment in a wide variety of industries and workplaces. From Shipping and Receiving to repair shops, garages and processing plants, these quality shop coats are proven to deliver lasting comfort and wear even in the most demanding situations.

### **Three-Pocket Long Coat with Snaps**

Features side vents for access to inner garment pockets, plus reliable and durable snap closures. Made from 65/35 Poly/Cotton blend in 7.25-oz. Twill Fabric.

Sizes range from XS-5XL 65/35 Poly/Cotton in 7.25-oz. Twill Fabric

#### 6200 Snap Closure

Available in Brown, Burgundy, Charcoal, Navy, Postman Blue, Red, Royal Blue, and Spruce Green



#### **Two-Pocket Long Coat with Snaps**

Ideal for the food service or food processing industries, these long coats provide lasting wear and durability without compromising comfort. This 2-pocket design conforms to HACCP guidelines.

Sizes range from XS-5XL 65/35 Poly/Cotton in 7.25-oz. Twill Fabric

**6210** With Two Outside Lower Pockets Available in Navy



2017-2019 Product Catalogue | 59



Made from comfortable material, this traditional design offers added convenience and utility with two chest and two hip pockets, plus a useful split-pocket on the sleeve. The combination of excellent comfort and durable wear qualities make this shop coat ideal for everything from customer service to industrial work environments. Also features heavy duty steel buttons.

### 4-Pocket Poly/Cotton Shop Coat

Sizes range from XS-4XL 65/35 Poly/Cotton in a 7.25-oz. Twill Fabric

**S810** Available in Black, Charcoal, Navy, and Royal Blue



#### **S81038**

Available in Charcoal with Graphite, and Navy with Royal Blue Trim



4-Pocket Cotton Shop Coat

Sizes range from S-4XL 100% Cotton in an 8.2-oz. Twill Fabric

**6420** Metal Buttons, 4 Pockets Available in Navy only



**6425** Metal Buttons, 4 Pockets (not shown) Available in Postman Blue with Navy



60 | Product Catalogue 2017-2019

### WRAPAROUND COATS

### **Men's Wraparound Coat**

Made from 100% Spun Poly, this fabric offers a smooth feel just like cotton with the durability and performance of polyester. Two convenient lower pockets and one chest pocket offer greater utility while two side ties ensure a snug, comfortable fit.

Sizes range from S-5XL 100% Spun Poly in 7.1-oz. Twill Fabric Available in White only



6255 Two Bottom Pockets, with Chest Pocket

6295 Two Bottom Pockets, no chest pocket

6300 No Pockets

### Ladies' Wraparound Coat

Short sleeve styling in 5.5-oz. Poplin Fabric offer smooth, cool and comfortable wear. Two lower pockets provide handy convenience, while two side ties allow for a range of adjustment for ideal fit.

Sizes range from S-3XL Poly/Cotton blend in 5.5-oz. Poplin Fabric

#### 4350 Short Sleeve

Available in Light Blue, and White



Sizes range from S-3XL. Poly/Cotton blend in 5.5-oz. Poplin Fabric

**4351** Long Sleeve Available in White only





# **ESD LAB WEAR**

### **ESD Lab Coat**

Specifically designed for ESD environments where static control is essential, the lightweight coat features two lower pockets, single chest pocket and convenient sleeve pocket. Additional snaps located on the two lower pockets serve to dissipate electrostatic discharge for grounding purposes. Side openings provide access to inner garment pockets.

Sizes range from XS-5XL 98/2 Poly/Carbon blend in 4-oz. Knit Fabric Snap closures

6130

**6130KC** - with ESD Knit Cuffs Available in Royal Blue, and White



### **ESD Counter Coat**

Hip-length cut offers greater flexibility of movement while providing essential ESDdissipating ability. For grounding purposes, specific snaps have been placed on the two lower pockets. Features convenient chest pocket, pen pocket, two lower pockets and a sleeve pocket for additional utility.

Sizes range from S-3XL 98/2 Poly/Carbon blend in 4.0-oz. Knit Fabric Snap closures

#### 6132


**6132KC** - with ESD Knit Cuffs Available in Royal Blue, and White



Knit Cuff

ESD Fabric









### **Paint Room Coveralls**

This coverall is the perfect choice when automotive painting is at task. The Poly/carbon fabric keeps the coverall lightweight and allows for maneuverability. It also features a vented mesh back yoke, and side panels, along with an inner chest pocket, and 2 pant pockets. The wrist is also elasticized with adjustable buttons, and the bottom hem has snap adjustments to keep the arm and leg openings secure.

Sizes range from XS-4XL 99% Polyester, 1% Carbon

**7040** Front zipper closure Available in Royal Blue only





### **Action-Back Coveralls**

Designed to maximize comfort without sacrificing durability and performance, these coveralls offer lasting wear and ease of accessibility that's perfect for a wide range of demanding workplaces. Features a concealed two-way zipper, metal button cuff and collar closures, convenient side vent openings, plus 7 pockets.

Sizes range from 36-60 Regular Sizes range from 42-60 Tall 65/35 Poly/Cotton in 7.25-oz. Twill Fabric.

**S415** With concealed two-way zipper.

Available in Black, Charcoal, Exxon, Maroon, Navy, Orange, Postman Blue, Red, Royal Blue, Spruce Green, Tan, and White



### **Option for Hi-Visibility**

We can customize any one of our coveralls, coats, shirts and pants with 3M reflective tape.

### Poly/Cotton Trimmed Coveralls Contrast trim details make this a distinctive

coverall choice. The heavy weight 7.25-oz. Poly/ Cotton twill offers durability and performance, while the action back and adjustable cuffs offer comfort and flexibility.

Sizes range from 36-60 Regular Sizes range from 42-60 Tall 65/35 Poly/Cotton blend in 7.25-oz. Twill Fabric Metal Domes, 7 Pockets, Concealed 2-way zipper

S41558 With Contrast Yoke Available in Charcoal w/ Graphite, Navy w/ Postman Blue, and Navy w/ Royal Blue



S419 With Contrast Trim Available in Postman Blue with Navy Trim



**Option for Hi-Visibility** We can customize any one of our coveralls, coats, shirts and pants with 3M reflective tape.



### **100% Cotton Coveralls**

Made with comfortable 100% cotton material, these coveralls consist of design and utility features that make them ideal for maintenance, repair and industrial workplaces all year round. Includes sleeve pen pocket, two chest pockets, front and back seat pockets, along with side openings and a convenient leg tool pocket.

Sizes range from 36-60 Regular Sizes range from 42-60 Tall 100% Cotton 8.5-oz. Twill Fabric

**C406** with Concealed Metal Button Closures Available in Exxon, Navy, Orange, Postman Blue / Navy Trim, Spruce Green, and White.



Sizes range from 36-60 Regular Sizes range from 42-60 Tall 100% Cotton 8.5-oz. Twill Fabric

**C40603** with Full Zipper Front Available in Navy, and Postman Blue w/ Navy Trim



Adjustable Cuffs



### **Option for Hi-Visibility**

We can customize any one of our coveralls, coats, shirts and pants with 3M reflective tape.





### **HIGH-VISIBILITY**



### Cotton Coveralls with 2" Reflective Tape & Zipper Front Designed with full coverage in mind, this

Designed with full coverage in mind, this coverall features reflective tape stripes down the front, across the back, and around the waist, arms and legs. It allows for easy accessibility with the zipper and upper-front snap closure. The relaxed cut is comfortable, and allows for layering. This coverall also boasts reinforced stress and anchor points, chest pockets and adjustable sleeve cuffs.

Sizes range from 36-60 Regular Sizes range from 42-60 Tall 100% Cotton 8.5-oz. Twill Fabric


**C40619A** Straight Back Available in Navy, and Postman Blue with Navy Trim





3M - 3/4" 9920 Silver Reflective tape is suitable for Institutional Laundering





### **HIGH-VISIBILITY**

### Cotton Coveralls with 2" Reflective Tape & Metal Button Closure

Sizes range from 36-60 Regular Sizes range from 42-60 Tall 100% Cotton in 8.5-oz. Total width of tape & band is 2"

#### C4068A

Straight Back with adjustable cuffs. Available in Navy with Reflective Tape



#### C4298A

Action Back with Split Cuffs. Available in Orange with Reflective Tape





3M - 3/4" 9920 Silver Reflective tape is suitable for institutional Laundering



### **HIGH-VISIBILITY**

#### Poly/Cotton Coveralls with 2" Reflective Tape & Zipper Front

Bright two-tone reflective stripes on front, back, pant-legs and sleeves to maximize visibility. These Poly/Cotton coveralls offer a measure of safety that's essential on demanding job sites. The coveralls also feature plenty of utility space including a leg tool pocket, seat pockets, two chest pockets, two front pockets, plus two side openings to allow quick access to wallet and pant pockets underneath.

Sizes range from 36-60 Regular Sizes range from 42-60 Tall 65/35 Poly/Cotton blend in 7.25-oz. Twill Fabric

Concealed two-way zipper closure Metal domes on both cuffs and at collar 7 pockets (2 front, 2 back, 2 breast, 1 tool) Total width of tape and band is 2"

#### S4158A

Available in Charcoal, Navy, Orange, and Royal Blue



3M Scotchlite Reflective Material

3M -  $3/4^{\prime\prime}$  9920 Silver Reflective tape is suitable for institutional Laundering

# Cotton Bib Overalls with 2" Reflective Tape

Essential work wear in any number of challenging environments. The bright orange material with 3M fluorescent two-tone reflective stripes offers safety benefits that everyone can clearly see. The bib design allows for more freedom of movement on the job without sacrificing visibility. It also features a fully-zippered front with adjustable shoulder straps, plus chest, pant and seat pockets with side openings for quick access to wallet or pant pockets.

Sizes range from S-4XL. 100% Cotton in 8.5-oz. Twill

**C56.8A** Available in Orange



Showing Back





3M - 3/4" 9920 Silver Reflective tape is suitable for institutional Laundering





#### Poly/Cotton 2" Silver Reflective Tape Coveralls

When Hi-visibility is a requirement, these bright orange coveralls with 2" silver reflective tape will do the trick. The bright orange 65/35 twill fabric allows for breathability and comfort, yet stands up to heavy usage and washings. No details have been missed in this well designed coverall, from the adjustable sleeve cuffs, the added back pleats for extra mobility, the reinforced back pockets, right to the side access vents and added bartacks at stress points. For added assurance, this coverall also meets CSA Z96-15 standards for Class 3, Level 2.

Sizes range from 36-60 Regular Sizes range from 42-60 Tall 65/35 Poly/Cotton in 7.25-oz. Twill


**9755** Action Back with adjustable cuffs Available in Orange



Orange Coverall Complies with CSA Z96-15 Class 3, Level 2



3M-2" 9910 silver reflective tape is suitable for the Mining Industry





#### Poly/Cotton 4" Reflective Tape Coveralls

For the ultimate in visibility, this Poly/Cotton orange coverall comes with an extra wide reflective tape with good coverage on front, back, sleeves and legs. The action back also features a large 'X' design.

Sizes range from 36-60 Regular Sizes range from 42-60 Tall 65/35 Poly/Cotton blend in 7.25-oz. Twill Fabric. Concealed two-way zipper closure. Metal domes on both cuffs and at collar. 7 pockets (2 front, 2 back, 2 breast, 1 tool) Total width of tape and band is 4".

#### 9760

Available in Navy, and Orange



Orange Coverall Complies with CSA Z96-15 Class 3, Level 2

3M Scotchlite Reflective Material

3M - 2" 9920 Silver Reflective tape is suitable for Institutional Laundering





#### **Orange Shirt and Pants**

The 23502S Shirt, and 30052S Pants make a great alternative for workers requiring hi visibility without the added bulk and protection of a coverall. The button down shirt exudes professionalism and can be easily paired with other pants. Under CSA 296-15, the shirt alone is Class 2, Level 2 compliant, but when worn together with our Pant, the ensemble falls under Class 3, Level 2.

Sizes range from S-4XL (Reg) Sizes range from M-4XL (Tall) 65/35 Poly/Cotton in 4.5-oz. Poplin

**23502S** Long Sleeve Shirt - 2" Reflective Tape **23002S** Short Sleeve Shirt - 2" Reflective tape

Shirt alone is CSA Z96-15 Class 2, Level 2 Available in Orange



Sizes range from 30-48 65/35 Poly/Cotton Twill in 7.25-oz.

30052S Pants - 2" Reflective Tape

Available in Orange



\* When 23502S and 30052S are worn together, they are CSA Z96-15 Class 3, level 2 Compliant



3M-2" 9910 silver reflective tape is suitable for the Mining Industry

#### **Hi-Vis Work Shirts and Pants**

These high visibility work shirts and pants are constructed of a comfortable Poly/Cotton material. Designed for safety and comfort.

Shirts - 2 Pockets with Buttons Sizes range from: S-5XL, Regular and Tall 65/35 Poly/Cotton blend in 4.50-oz. Poplin Button Closure with 3M Reflective Tape

**2350RF** Long Sleeve Shirt – 2" YS Reflective Tape **2300RF** Short Sleeve Shirt – 2" YS Reflective Tape Available in Navy only



**23504YS** Long Sleeve Shirt – 4" YS Reflective Tape Available in Orange only

Orange

Shirts - Snaps with no Pockets 2360RF Long Sleeve Shirt - 2" YS Reflective Tape 2310RF Short Sleeve Shirt - 2" YS Reflective Tape Available in Navy Only

Na	ww	
ING	vy	

Pants Sizes range from 28-56 65/35 Poly/Cotton blend in 7.25-oz. Twill Fabric

**3000RF** Work Pants – 2" YS Reflective Tape with front button closure **3500RF** Cargo pocket with Velcro closure – 2"YS Reflective Tape Available in Navy only



**30054YS** Work Pants-4" YS Reflective Tape Available in Orange only



3M Scotchlite Reflective Material

3M - 2" 9920 Silver Reflective tape vis suitable for Institutional Laundering





When extra coverage is a requirement for your work apparel, our 7.25-oz. Poly/Cotton twill long shop coat is the perfect solution. This generous fit can be easily thrown over your work clothes, and features high visibility stripes, multiple pockets throughout, and a single back vent for greater mobility. The durable twill fabric offers snag-resistant, hassle-free wear.

Sizes Range from XS-5XL 65/35 Poly/Cotton Twill in 7.25-oz.


**S8102YS** Concealed Metal Buttons Available in Navy





3M - 3/4" 9920 Silver Reflective tape is suitable for institutional Laundering





### DISPOSABLE WEAR

#### **Disposable Coveralls**

Workers stay protected from non-hazardous elements, liquids and other particles with these lightweight, breathable Disposable Coveralls. All coveralls feature a nylon auto-lock front zipper for easy and quick access. They also feature reflective tape down the front and across the back for better visibility. Styles are offered in fitted or relaxed fit.

100% Polyolefin Protection against: Type 5 (Small Dry Particles) Type 6 (Low Hazardous Liquid Splashes) EN1149 (Anti-static properties)

**7031** Disposable Coverall with Hood Sizes Range from L-4XL Elastic Finish on Sleeve Cuff, Ankles and Back Available in White only



**7032** Disposable Shoe Covers One size only Elastic Finish Ankles Available in White only

White

100% Polypropylene Breathable SMS material

**7033** Disposable Coverall Relaxed Fit (No Elastic) Sizes Range from L-4XL Available in White only





#### **Premium Unisex V-Neck Scrubs**

This comfy v-neck top is easy care with plenty of room for better movement. Designed with pienty or room for better movement. Designed with active workers in mind, with 3 pockets on the shirt, a full elastic waistband and drawstring, as well as a cellphone pocket on the pants for organizing your work essentials when you're on the go.

Sizes range from 2XS-3XL 65/35 Poly/Cotton blend in 4.5-oz. Poplin Fabric

#### **25555** Shirt

2555P Pants Available in Burgundy, Caribbean Blue,

Lagoon Green, Navy, Petrol Blue, Postman Blue, Royal Blue, and White



Elastic Waist

Phone Pocket





**Cargo Scrubs Set** With two side-leg cargo-type pockets, two deep front pockets, special pen pocket and a back pocket, utility and convenience are always close at hand. A V-Neck pullover top with left chest pocket creates an all-purpose set that puts a capacial complexic on function and comfort special emphasis on function and comfort.

Sizes range from XS-3XL 65/35 Poly/Cotton blend in 4.5-oz. Poplin Fabric

#### 2575 (set)

Available in Lagoon Green, Navy, and Petrol Blue



#### SOLD AS SETS ONLY

Cargo Pocket





#### **V-Neck Scrub Top**

Lightweight and breathable, it's an essential for almost every health care professional. Features a smooth and comfortable V-Neck pullover top with single left chest pocket.

Sizes range from XS-3XL 65/35 Poly/Cotton blend in 4.5-oz. Poplin Fabric

#### 2510

Available in Lagoon Green, Navy, Petrol Blue, Royal Blue, and White



#### **Scrub Bottom**

Designed to provide the perfect match to our V-Neck Scrub Top, back pocket and secure waist drawstring ensure optimum comfort and utility.

Sizes range from XS-3XL 65/35 Poly/Cotton blend in 4.5-oz. Poplin Fabric

#### 2610

Available in Lagoon Green, Navy, Petrol Blue, Royal Blue, and White







#### **Unisex Scrubs**

Designed for maximum function and comfort, the top features a modest front and a right chest pocket. The bottom features waist drawstring and cargo pockets. Items are sold separately

Sizes range from S-3XL 65/35 Poly/Cotton blend in 4.5-oz. Poplin Fabric Available in Postman Blue



2511 Scrub Top 2611 Scrub Bottom

### V-Neck Shirt with Knitted Cuffs

A comfortable long sleeve unisex design offering a snap flap for additional modesty. Also features knitted cuffs.

Sizes range from S-3XL 65/35 Poly/Cotton blend in 5.5-oz. Poplin Fabric

#### 2514KC V-Neck shirt

Available in Lagoon Green with White knit cuffs, Royal Blue with Navy knit cuffs, and White with White knit cuffs



#### **Unisex Full Elastic Pants**

Unisex Pants featuring full elastic waistband, with two side and two back pockets.

Sizes range from S-3XL 65/35 Poly/Cotton blend in 5.5-oz. Poplin Fabric

#### 5035 Pants

Available in Lagoon Green, Royal Blue, and White





### SMOCKS AND DRESSES

#### Smocks

Durable machine washable fabric with two lower pockets and button or snap closures puts working comfort in easy reach.

Sizes range from XS-4XL 65/35 Poly/Cotton blend in 5.5-oz. Poplin Fabric

**4500** 3/4 Length Sleeve with Button Closures Available in Light Blue, Navy, and White



**4525** 3/4 Length Sleeve with Snap Closures Available in White only



**4450** Long Sleeve with Snap Closures in Front and on Cuffs Available in Light blue, and White



#### Princess Line Dress Fly Front

Invisible snap closures provide a clean front presentation. Two lower pockets offer added convenience and an action back ensures excellent fit and comfort.

Sizes range from 34-52 65/35 Poly/Cotton blend in 5.5-oz. Poplin Fabric

**9954** Short Sleeve **9955** Long Sleeve Available in Royal Blue, and White









# **PATIENT GOWNS**

**Overlapping Patient Gown** Permanent press qualities make this a highly versatile and dependable garment with strong and secure back ties overlapping the back.

#### 1625

100% Spun Polyester in 4.5-oz. Poplin Fabric One size fits all Available in Petrol Blue, and White\*



\*White is only available as a Special Cut

Back view of patient gown.



#### 1626

50/50 Poly/Cotton blend in 4.25-oz. Poplin Fabric One size fits all Available in Blue Print





84 | Product Catalogue 2017-2019

# ACCESSORIES

Below is a range of care and maintenance products that help preserve the quality and utility of every product we offer. We proudly dedicate the same quality to our service as we do to our product line.

#### 100% Polyester Econo Laundry Bag

Our industrial strength, fully reversible laundry bags are made from 100% Polyester. Inside and outside pockets, plus convenient handle combine to easily accommodate large loads.

**1500** 30" Wide x 41" Long Each order is shipped in assorted colours

#### 100% Nylon Laundry Bag

Industrial strength, fully reversible laundry bag is made from tough 100% nylon. Inside and outside pockets, plus convenient handle combine to easily accommodate large loads.

**1522** 30" Wide x 41" Long Available in Black, Brown, Green, Kelly Green, Orange, Navy, Red, Royal Blue, White, and Yellow

#### **Car Seat Covers**

Must-have equipment for every mechanic who wants to ensure their client's car remains clean. Choose with hood or without.

65/35 Poly/Cotton in 7.25-oz. Twill Fabric

**1800** With Hood 60"x66" **1820** Without Hood 63"x63" Available in Charcoal only

#### Fender Cover Specially designed with Serged edges.

Poly/Cotton Blend Brushed Flannel Fabric

**81530** 62" Wide x 36" Long Available in Red

Knitted Cuff Made of 100% Polyester

**9011** Available in Navy, and White

### **Sleeve Protector with Knitted Cuff**

A special knitted cuff with sleeve that reaches above the elbow and is held in place with an elastic. Helps to guard against damage by easily slipping over the sleeve of the garment the user is wearing.

65/35 Poly/Cotton in 5.5-oz. Poplin Fabric

**9012** Available in White

# ACCESSORIES

#### 8166 - Cotton Twine

Available in Natural colour in 2.5-lb. cones

#### 9015 - Contrast Colour Half Collars

These 100% Spun Polyester half collars are precut and ready to stitch on our white Spun Coats. Available in Kelly Green, Navy, Red, Royal Blue, Yellow Other colours are available on request

#### 9020 - Thread Spools

Available in a range of colours to complement our products.

#### Velcro Tape 1" Wide

9015

VCL-Loop side VCH-Hook side Available in White, and Black 50-metre rolls

#### 9001-2H – 2" Reflective Tape

High visibility gross grain ribbon tape with genuine 3M Scotchlite™ reflective material. Length: 100 m. per roll

#### 9001-4H – 4" Reflective Tape

High visibility gross grain ribbon tape with genuine 3M Scotchlite™ reflective material. Length: 100 m. per roll

9001-4H

9001-2H

#### 9909 – Laundry Bag Cord

Available in White, 400-metre rolls

8166

VCH-Velcro

9020



Strap - Duck Carrier Strapping - 50 Yard Rolls

**8165** – Laundry Bag Cord 78" long Available in White

**8162** – Coloured Apron Ties 40" long Available in Black, Forest Green, Kelly Green, Maroon, Navy, Red, Royal Blue, and White

**8164** – Cotton Laundry Bag Cords 72" long Available in White

**9907** – Laundry Bag Cord 72" long Available in White

#### Metal Zips

These ultra durable zips are made in North America by the world's leading zipper manufacturer.

**9005** – Pant Zips – One-Way Closed End Available in Black, and White 6"-10.5" lengths

**9008** – Coverall Zips – Two Way Closed End Available in Black, and White 17"-34" lengths

**9008NMX** – Nomex Fire Resistant Coverall Zipper Available in Black







METBTN - Metal Button and Prong for Coveralls



DOMES8 - for Coats and Coveralls

9908 - Laundry Bag B-Lock



9004 - Knot Buttons for Chef's Coats



**9003-20 -** Coloured Buttons 20L - Shirt Buttons Available in Black, Charcoal, Grey, Lagoon Green, Navy, Petrol Blue, Postman Blue, Royal Blue, Red, Spruce Green, Tan, and White **9002 -** Pearl Clear Buttons 19L - Shirt Buttons 24L - Pant buttons 30L - Coat buttons

> 9003-30 - Coloured Buttons 30L - Coat Buttons Available in Black, Check, Navy, Red, Royal Blue, and White

**9003-24 –** Coloured Buttons 24L – Pant Buttons Available in Black, and Royal Blue

2017-2019 Product Catalogue | 87

\*\*

# **SIZING CHART**

#### Men's Body Measurements - Men's Jackets, Coats, and Coveralls

Select size by chest measurement

	xs	9	5	Π	И	I	L	x	Ĺ	2)	KL	32	КL	42	KL
Size	32	34	36	38	40	42	44	46	48	50	52	54	56	58	60
Chest	32	34	36	38	40	42	44	46	48	50	52	54	56	58	60
Waist	26	28	30	32	34	36	38	40	42	44	46	48	50	52	54
Нір	32	34	36	38	40	42	44	46	48	50	52	54	56	58	60

### Men's Pants and Unisex Baggy Pants

Select size by waist measurement

	xs	:	S	N	Л	l	L	x	(L	22	XL	3)	XL	42	XL
Size	26	28	30	32	34	36	38	40	42	44	46	48	50	52	54
Waist	26	28	30	32	34	36	38	40	42	44	46	48	50	52	54
Нір	32	34	36	38	40	42	44	46	48	50	52	54	56	58	60
Inseam	35½	35½	35½	35½	35½	35½	35½	35½	35½	35½	35½	35½	35½	35½	35½

#### **Men's Shirts**

Select size by neck for closed-collar shirts, by chest for open-collar

	S	м	L	XL	2XL	3XL	4XL
Neck	14-14½	15-15½	16-16½	17-17½	18-18½	<b>19-19</b> ½	20-201⁄2
Chest	34	38	42	46	50	54	58
Sleeve Regular	33½	34	34½	35	35½	36	361⁄2
Sleeve Tall	35	35½	36	36½	37	37½	38
Short Sleeve	18½	19½	20½	21½	22½	23	231⁄2

### **Men's Measuring Directions**

Neck: Measure around the base of the neck, round up to the next 1/2".

**Chest:** Measure around the chest right under the arms and across the shoulder blades, over a shirt if belly is larger than the chest; choose the larger size. **Waist:** Measure around the waist at the level you normally wear your pants, over a shirt.

Hip: Standing with feet together, measure around the fullest part of your hips, parallel to the floor.

Inseam: Measure a good-fitting pair of pants along the inseam, from crotch seam to bottom edge.

Sleeve: Bend arm and place fist on hip. Measure from center back of neck, across shoulder and down arm to elbow and then wrist. This is your sleeve length.

# **SIZING CHART**

#### Women's Body Measurements - Women's Jackets, Smocks, Coats

Select size by chest measurement

	xs		S	N	Л	I	L	x	Ĺ	22	XL	3	ΧL	42	XL
Size	30	32	34	36	38	40	42	44	46	48	50	52	54	56	58
Bust	31	33	35	37	39	41	43	46	49	52	55	58	61	64	67
Waist	24	26	28	30	32	34	36	39	42	45	48	51	54	57	60
Нір	33	35	37	39	41	43	46	49	52	55	58	61	64	67	70

#### Women's Pants

If waist and hip correspond to different sizes, select the larger

	xs	9	5	N	Л	l	L	x	Ĺ	2)	XL	32	۲L	42	KL
Size	26	28	30	32	34	36	38	40	42	44	46	48	50	52	54
Waist	26	28	30	32	34	36	38	40	42	44	46	48	50	52	54
Нір	35	37	39	41	43	46	49	52	55	58	61	64	67	70	73
Inseam	35½	35½	35½	35½	35½	35½	35½	35½	35½	35½	35½	35½	35½	35½	35½

#### Women's Dresses

If bust and hip correspond to different sizes, select the larger

	xs	2	5	Γ	Л	I	L	×	(L	22	XL	3)	XL	4)	XL
Size	30	32	34	36	38	40	42	44	46	48	50	52	54	56	58
Bust	31	33	35	37	39	41	43	46	49	52	55	58	61	64	67
Waist	24	26	28	30	32	34	36	39	42	45	48	51	54	57	60
Нір	33	35	37	39	41	43	46	49	52	55	58	61	64	67	70
Long Sleeve	28	28½	29	30	30½	31	31½	32	32½	33	33½	34	34½	35	35½

### **Women's Measuring Directions**

**Bust:** Measure around the fullest part of the bust, parallel to the floor.

Waist: Measure around the smallest part of the waist.

Hip: Standing with feet together, measure around the fullest part of your hips, parallel to the floor.

Inseam: Measure a good-fitting pair of pants along the inseam, from crotch seam to bottom edge.

Sleeve: Bend arm and place fist on hip. Measure from center back of neck, across shoulder and down arm to elbow and then wrist. The total length is the

sleeve length. Ease varies from style to style. Please contact customer service for more information on the fit of a particular garment.

# **TORONTO HEAD OFFICE**





# **VANCOUVER WAREHOUSE**







# **INDEX**

J1162         JA02           1000         22           1005         22           1030         23           1050         25           1051         25           1051         25           1150         26           1151         26           1150         26           1151         26           1150         27           1201         47           1241         31           1300         22           1400         32           1410         32           1500         84           1522         84           1625         83           1630         20           1631         20           1635         21           1637         20           1650         21           1670         21           1750         21           1800         84           1820         84           1900         30           1901         30           1905         31           1950         27           2139 <th>STYLE #</th> <th>PAGE #</th>	STYLE #	PAGE #
1005         22           1030         23           1050         25           1051         25           1150         26           1151         26           1151         26           1151         26           1150         27           1201         47           1241         31           1300         22           1400         32           1410         32           1500         84           1522         84           1625         83           1626         83           1630         20           1631         20           1635         21           1637         20           1650         21           1670         21           1750         21           1800         84           1900         30           1901         30           1905         31           1950         27           2139         38           2140         38           2159         37           2160		
103023105025105125115026115126115126116027120147124131130022140032150084152284162583163020163120163521163683162683162720163821163920163921163020163521163720163821163921175021180084182084190030190130190531192531195027213938214038215438215937216037220018221018229040230538231041		
1050         25           1051         25           1150         26           1151         26           1150         27           1201         47           1241         31           1300         22           1400         32           1410         32           1500         84           1522         84           1625         83           1626         83           1630         20           1631         20           1635         21           1636         21           1637         20           1650         21           1670         21           1750         21           1800         84           1820         84           1900         30           1901         30           1905         31           1925         31           1925         31           1925         31           1925         31           1925         31           1925         31           1925		
1051         25           1150         26           1151         26           1151         26           1160         27           1201         47           1241         31           1300         22           1400         32           1410         32           1500         84           1522         84           1625         83           1626         83           1630         20           1631         20           1635         21           1636         21           1637         20           1650         21           1670         21           1750         21           1800         84           1900         30           1901         30           1905         31           1925         31           1950         27           2139         38           2140         38           2159         37           2160         37           2200         18           2210		
115026115126115126116027120147124131130022140032141032150084152284162583163020163120163521163720165021167021175021180084182084190130190531192531195027213938214038215438215937216037220018221018229040230035230538231041		
1151       26         1160       27         1201       47         1241       31         1300       22         1400       32         1410       32         1500       84         1522       84         1625       83         1626       83         1630       20         1631       20         1635       21         1636       21         1637       20         1650       21         1670       21         1750       21         1800       84         1900       30         1901       30         1905       31         1925       31         1925       31         1925       31         1925       31         1925       31         1925       31         1925       31         1925       31         1925       31         1925       31         1925       31         1925       31         1925		
116027120147124131130022140032141032150084152284162583163020163120163521163720163821163921163021163021163120163521163720165021175021180084182084190030190130190531195027213938214038215937216037220018221018222018229040230035230538231041		
1201       47         1241       31         1300       22         1400       32         1410       32         1500       84         1522       84         1625       83         1626       83         1630       20         1631       20         1635       21         1637       20         1650       21         1670       21         1750       21         1800       84         1900       30         1901       30         1905       31         1925       31         1950       27         2139       38         2140       38         2140       38         2159       37         2160       37         2200       18         2210       18         2210       18         2210       18         2210       38         2305       38         2310       41		
1241       31         1300       22         1400       32         1410       32         1500       84         1522       84         1625       83         1626       83         1630       20         1631       20         1635       21         1637       20         1650       21         1650       21         1670       21         1750       21         1800       84         1900       30         1901       30         1905       31         1925       31         1925       31         1950       27         2139       38         2140       38         2140       38         2159       37         2160       37         2200       18         2210       18         2220       18         2210       18         2305       38         2310       41		
1300       22         1400       32         1410       32         1500       84         1522       84         1625       83         1626       83         1630       20         1631       20         1635       21         1637       20         1650       21         1670       21         1750       21         1800       84         1820       84         1900       30         1901       30         1905       31         1925       31         1950       27         2139       38         2140       38         2140       38         2159       37         2160       37         2200       18         2210       18         2220       18         2290       40         2305       38         2310       41		
1400       32         1410       32         1500       84         1522       84         1625       83         1626       83         1627       20         1631       20         1635       21         1637       20         1636       21         1637       20         1650       21         1670       21         1750       21         1800       84         1900       30         1901       30         1905       31         1925       31         1950       27         2139       38         2140       38         2140       38         2154       38         2159       37         2160       37         2200       18         2210       18         2290       40         2305       38		
1410       32         1500       84         1522       84         1625       83         1626       83         1630       20         1631       20         1635       21         1637       20         1650       21         1670       21         1750       21         1800       84         1900       30         1901       30         1905       31         1925       31         1950       27         2139       38         2140       38         2140       38         2154       38         2159       37         2160       37         2200       18         2210       18         2290       40         2305       38         2310       41		
1500       84         1522       84         1625       83         1626       83         1630       20         1631       20         1635       21         1635       21         1637       20         1650       21         1670       21         1750       21         1800       84         1820       84         1900       30         1901       30         1905       31         1925       31         1950       27         2139       38         2140       38         2140       38         2154       38         2159       37         2160       37         2200       18         2210       18         2220       18         2290       40         2305       38         2310       41		-
1522         84           1625         83           1626         83           1630         20           1631         20           1635         21           1637         20           1635         21           1637         20           1635         21           1637         20           1650         21           1670         21           1750         21           1800         84           1820         84           1900         30           1901         30           1905         31           1925         31           1950         27           2139         38           2140         38           2140         38           2159         37           2160         37           2200         18           2210         18           2220         18           2290         40           2300         35           2305         38           2310         41		
1625         83           1626         83           1630         20           1631         20           1635         21           1637         20           1635         21           1637         20           1650         21           1670         21           1750         21           1800         84           1900         30           1901         30           1905         31           1925         31           1925         31           1950         27           2139         38           2140         38           2140         38           2154         38           2159         37           2160         37           2200         18           2210         18           2290         40           2305         38           2310         41		• ·
1626         83           1630         20           1631         20           1635         21           1635         21           1637         20           1650         21           1670         21           1750         21           1800         84           1820         84           1900         30           1901         30           1905         31           1925         31           1925         31           1950         27           2139         38           2140         38           2140         38           2154         38           2159         37           2160         37           2200         18           2210         18           2220         18           2290         40           2305         38           2310         41		-
1630       20         1631       20         1635       21         1637       20         1650       21         1670       21         1750       21         1800       84         1820       84         1900       30         1901       30         1905       31         1925       31         1950       27         2139       38         2140       38         2159       37         2160       37         2200       18         2220       18         2290       40         2300       35         2305       38		
1631       20         1635       21         1637       20         1650       21         1670       21         1750       21         1750       21         1800       84         1820       84         1900       30         1901       30         1905       31         1925       31         1950       27         2139       38         2140       38         2140       38         2154       38         2159       37         2160       37         2200       18         2210       18         2290       40         2300       35         2305       38         2310       41		
1635       21         1637       20         1650       21         1670       21         1750       21         1750       21         1800       84         1820       84         1900       30         1901       30         1905       31         1925       31         1950       27         2139       38         2140       38         2149       38         2159       37         2160       37         2200       18         2210       18         2220       18         2290       40         2300       35         2305       38		-
1637         20           1650         21           1670         21           1750         21           1800         84           1820         84           1900         30           1901         30           1905         31           1925         31           1950         27           2139         38           2140         38           2149         38           2154         38           2159         37           2160         37           2200         18           2210         18           2220         18           2290         40           2300         35           2305         38           2310         41		
1650         21           1670         21           1750         21           1750         21           1800         84           1820         84           1900         30           1901         30           1905         31           1925         31           1950         27           2139         38           2140         38           2154         38           2159         37           2160         37           2200         18           2210         18           2220         18           2290         40           2300         35           2305         38		
1670         21           1750         21           1800         84           1820         84           1900         30           1901         30           1905         31           1925         31           1925         31           1925         31           1950         27           2139         38           2140         38           2140         38           2154         38           2159         37           2160         37           2200         18           2210         18           2220         18           2290         40           2300         35           2305         38           2310         41		
175021180084182084190030190130190531190531192531195027213938214038214038215438215937216037220018221018222018229040230035230538231041		
1800         84           1820         84           1900         30           1901         30           1905         31           1925         31           1925         31           1925         31           1950         27           2139         38           2140         38           2154         38           2159         37           2160         37           2200         18           2210         18           2220         18           2290         40           2300         35           2305         38           2310         41		
1820         84           1900         30           1901         30           1905         31           1925         31           1925         31           1925         31           1925         31           1950         27           2139         38           2140         38           2149         38           2154         38           2159         37           2160         37           2200         18           2210         18           2220         18           2290         40           2300         35           2305         38           2310         41		
1900         30           1901         30           1905         31           1925         31           1925         31           1925         31           1925         31           1925         31           1950         27           2139         38           2140         38           2149         38           2154         38           2159         37           2160         37           2200         18           2210         18           2220         18           2290         40           2300         35           2305         38           2310         41		
1901         30           1905         31           1925         31           1925         31           1925         31           1950         27           2139         38           2140         38           2149         38           2154         38           2159         37           2160         37           2200         18           2210         18           2220         18           2290         40           2300         35           2305         38           2310         41		-
1905         31           1925         31           1950         27           2139         38           2140         38           2149         38           2154         38           2159         37           2160         37           2200         18           2210         18           2290         40           2300         35           2305         38           2310         41		
1925       31         1950       27         2139       38         2140       38         2149       38         2154       38         2159       37         2160       37         2200       18         2210       18         2220       18         2290       40         2300       35         2305       38         2310       41		
1950         27           2139         38           2140         38           2149         38           2154         38           2159         37           2160         37           2200         18           2210         18           2220         18           2290         40           2300         35           2305         38           2310         41		
2139       38         2140       38         2149       38         2154       38         2159       37         2160       37         2200       18         2210       18         2220       18         2290       40         2300       35         2305       38         2310       41	-	
2140         38           2149         38           2154         38           2159         37           2160         37           2200         18           2210         18           2220         18           2290         40           2300         35           2305         38           2310         41		
2149         38           2154         38           2159         37           2160         37           2200         18           2210         18           2220         18           2220         18           2290         40           2300         35           2305         38           2310         41		38
2154         38           2159         37           2160         37           2200         18           2210         18           2220         18           2290         40           2300         35           2305         38           2310         41		
2159         37           2160         37           2200         18           2210         18           2220         18           2290         40           2300         35           2305         38           2310         41		38
2160         37           2200         18           2210         18           2220         18           2220         18           2290         40           2300         35           2305         38           2310         41		
2200         18           2210         18           2220         18           2290         40           2300         35           2305         38           2310         41		-
2210         18           2220         18           2290         40           2300         35           2305         38           2310         41		37
2220         18           2290         40           2300         35           2305         38           2310         41		
2290         40           2300         35           2305         38           2310         41	2210	18
2300         35           2305         38           2310         41	2220	18
2305         38           2310         41	2290	40
2310 41		35
	2305	38
2340 40	2310	41
	2340	40

STYLE #	PAGE #
2350	35
2355	38
2360	41
2400	39
2410	41
2450	39
2460	41
2500	19
2510	80
2511	81
2575	79
2610	80
2611	81
2660	41
2700	19
2809	40
3000	14, 42
3010	48
3011	48
3020	48
3040	16, 17
3042	15
3050	46
3070	14, 43
3500	45
4350	61
4351	61
4450	82
4500	82
4525	82
4990	49
4995	49
5035	81
5190	50
5192	50, 51
5193	50
5198	50, 51
5250	50, 51
5300	12
5310	13
5325	10
5328	7
5330	5
5335	6
5338	4
0000	-

STYLE #	PAGE #
5353	8
5370	11
5400	12
5450	10
5500	33
6020	55, 56
6021	55
6022	54, 55
6023	55
6090	52
6095	52
6100	52, 53
6102	53
6130	62
6132	62
6180	53
6185	53
6190	53
6200	58, 59
6210	58, 59
6255	61
6279	55
6280	54-57
6295	61
6300	61
6350	55
6400	52
6420	60
6425	60
7031	77
7032	77
7033	77
7040	63
8100	28
8101	28
8102	28
8145	29
8162	86
8164	86
8165	86
8166	85
8170	29
8190	30
8191	30
9002	87

STYLE #	PAGE #
9004	87
9005	86
9008	86
9011	84
9012	84
9015	85
9020	85
9755	72
9760	73
9907	86
9908	87
9909	85
9954	82
9955	82
81530	84
98105	23
1051TT	25
1052TT	24
230025	74
2300RF	75
2310RF	75
235025	74
23504YS	75
2350RF	75
2360KC	41
2360RF	75
2514KC	81
2555P	78
2555S	78
3000RF	75
300525	74
30054YS	75
3070-2	45
3500RF	75
5300KB	12
5300LDS	9
5300SKB	12
5300SS	12
5310KB	13
5353KB	8
5353SKB	8
535355	8
5370SS	11
5400KB	12
5450SS	10

STYLE #	PAGE #
6090KC	52
6095KC	52
6100KC	52
610EW	52
6130KC	62
6132KC	62
	-
615EW	53
6280KC	56
6400KC	52
9001-2H	85
9001-4H	85
9003-20	87
9003-24	87
9003-30	87
9008NMX	86
C406	66, 67
C40603	66, 67
C40619A	68
C4068A	69
C4298A	69
C56.8A	71
DOMES8	87
DOMES9	87
METBTN	87
S36471	36
S36571	36
S391A	34
S39101	34
S40301	44
S415	64
S41558	65
S4158A	70
S419	65
S810	60
S8102YS	76
\$81038	60
SNAP	87
STRAP	86
T32104	13
T321DC	13
VCH	85
VCL	85
VCL	05



# **TERMS AND CONDITIONS**

Towards meeting all your workplace apparel and textile needs, our goal is to constantly ensure that we offer the very best quality and value available in the marketplace. We stand behind our products unconditionally and are happy to accept return of goods due to manufacturing defects or shipping errors. Should you need to return an item, please call us for a Return Authorization Number. It is the policy of Premium Uniforms not to accept any returns without this number. A 20% Restocking Charge applies to returns where Premium Uniforms is not at fault in shipment. Premium Uniforms does not accept returns on custom-made items, or those products or items that have been used, soiled, or altered.

# **ORDERS AND PAYMENTS**

Taxes are extra, Prices are F.O.B. our plant, and prices subject to change without notice. Overdue Invoices are subject to a 2% late payment fee. Standard terms of sale are net 30 days upon credit approval. Colours shown in the catalogue may vary slightly from actual products. Premium Uniforms reserve the right to change the specification of designs, colours, or fabric at any time without notice.





### **CONTACT US**

EASTERN CANADA 215 Evans Ave. Toronto, Ontario M8Z 1J5

WESTERN CANADA #105-13180 Mitchell Road, Richmond, British Columbia V6V 1M8

Tel: 416.762.7922 • Fax: 416.762.3117 • Toll: 1.800.301.2177

premiumuniforms.com sales@premiumuniforms.com